

# REFIABLE FLOW ONHEIGO

# **VAUGHAN PORTABLE BYPASS TRAILER**

Vaughan

# Chopper OTriton



# **VAUGHAN PORTABLE BYPASS TRAILER**

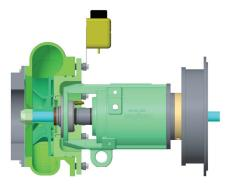


Vaughan's Portable Pump Line units are heavy duty solutions that provide unmatched reliability, anywhere. Available with Vaughan's signature Chopper Pump and Triton Screw Pump, these units can be used for tough solids reduction applications or low shear solids handling. Powered by diesel or electric drive motors, these portable pump units are ready for the toughest jobs in any location. **Contact us to get moving today.** 

#### **MUNICIPAL APPLICATIONS**

If you find your municipal facility needs a tough solution for bypass pumping, look no further than Vaughan. Some applications include but are not limited to:

- Lift Stations Bypass Pumping
- Digester Clean-out
- Storm Water
- Emergency Water Mitigation
- Sludge Transfer
- And Much More



#### INDUSTRIAL MARKETS

With numerous set-up options and multiple pump choices, the Portable Bypass Trailer is ready to perform in any application. Including, but not limited to:

- Chemical / Petrochemical
- Institutional & Correctional
- Mining / Sand & Gravel
- Paper & Wood Products
- Energy
- Agriculture
- Food Processing
   Contractor Services





# **PUMP OPTIONS AND FEATURES**

- Dry Prime Horizontal End Suction Chopper Pumps in 3"-12" models
- Dry Prime Horizontal End-Suction Triton Screw Pumps in 3"-12" models
- Wet Prime Self Priming Chopper Pumps in 4"-10" models

### **CHOPPER PUMP**

#### **TRITON® PUMP**


- Flows over 10,000 gallons
   per minute
- Hydraulic efficiencies
   OVER 70%
- Heavy-duty power frames
- Vaughan's Flushless
   Cartridge Mechanical Seal
- Heat-treated and hardened components
- Non-clogging guarantee
   on all chopper pumps
- Externally Adjustable Cutter Clearances

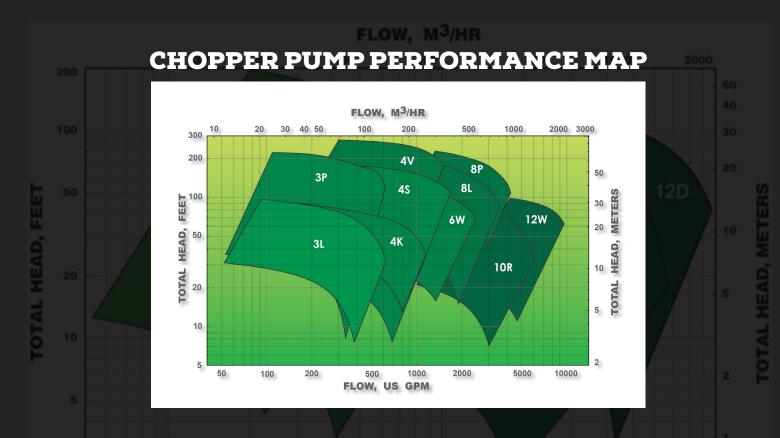
- Flows up to 10,000
  gallons per minute
- Low Shear Gentle
   Pumping Action
- High efficient, nonclogging performance
- Vaughan's Flushless Cartridge Mechanical Seal
- Low NPSHr with steep
   performance curves
- Same heavy-duty power frame as the Chopper
- Back Pullout Casing for Ease of Maintenance
- Back Cutter to Protect
   Mechanical Seal

### TRAILER

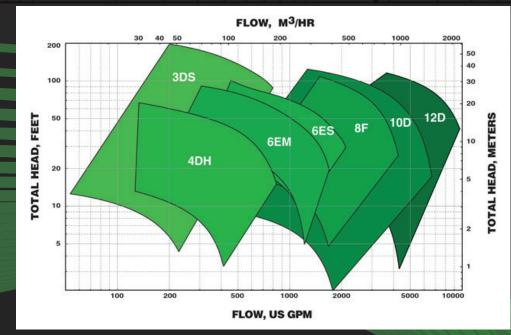
- Heavy-duty, powder coated fabricated steel frame with lifting bale
- Torsion Flex axles
- Integral HDPE fuel cells
- Electric brakes with DOT lighting package
- LOFA CP750 auto start control panel standard
- Vacuum pump or Compressor priming systems
- Open and enclosed configurations available

## **TRAILER CONFIGURATIONS**





## **TRITON PUMP PERFORMANCE MAP**





P. 888-249-CHOP E. info@chopperpumps.com

ChopperPumps.com